# HRMWS distribution in S.A.

Brad Mackintosh Health Protection Programs

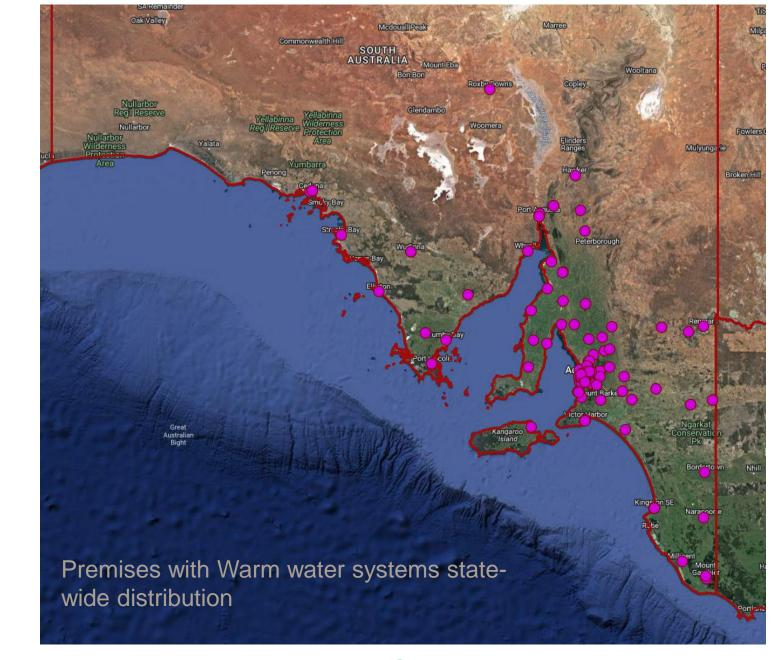


SA Health

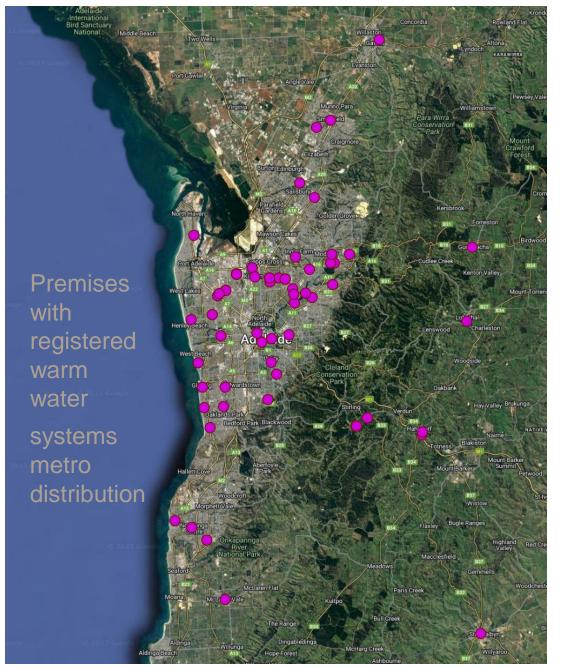
# **Registered Systems in SA**

System location	Metro	Regional and unincorporated	Total
Cooling Water Systems	759	287	1046
Warm Water Systems	70	179	249
Total	829	466	1295

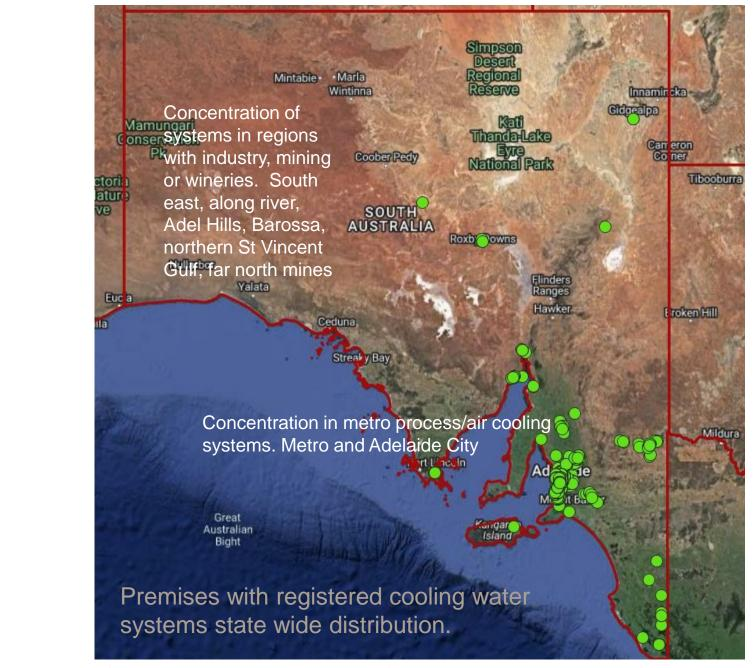
Numbers are approximate: Data from submitted Annual EH Reports (2021/22 FY) and SA HEALTH 2021 HRMWS GIS Register.



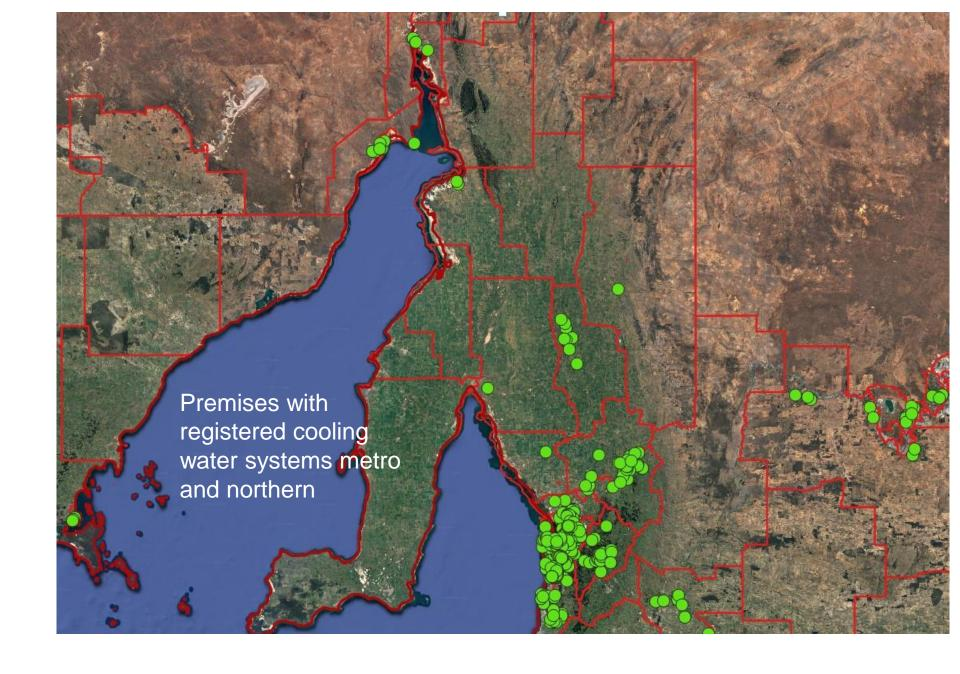
## **Premises with Warm Water Systems**

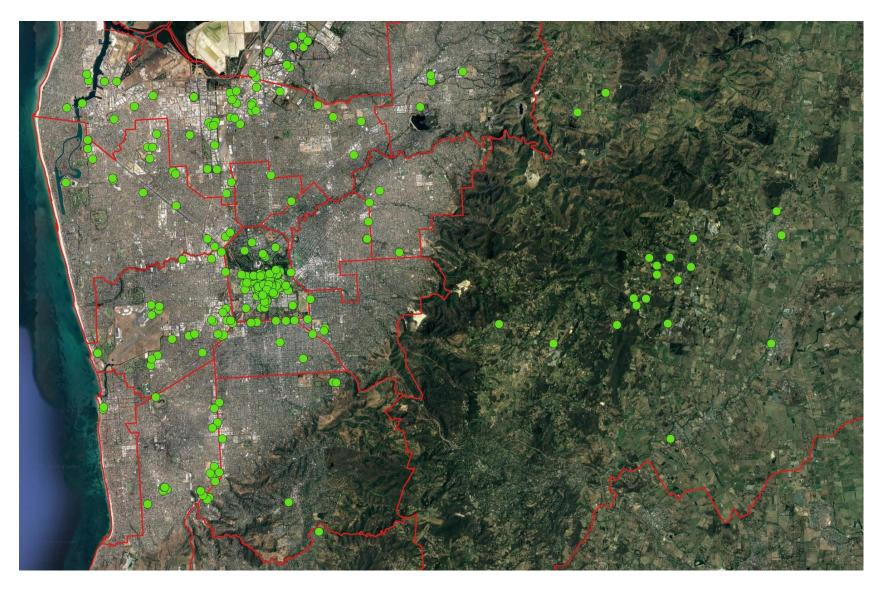


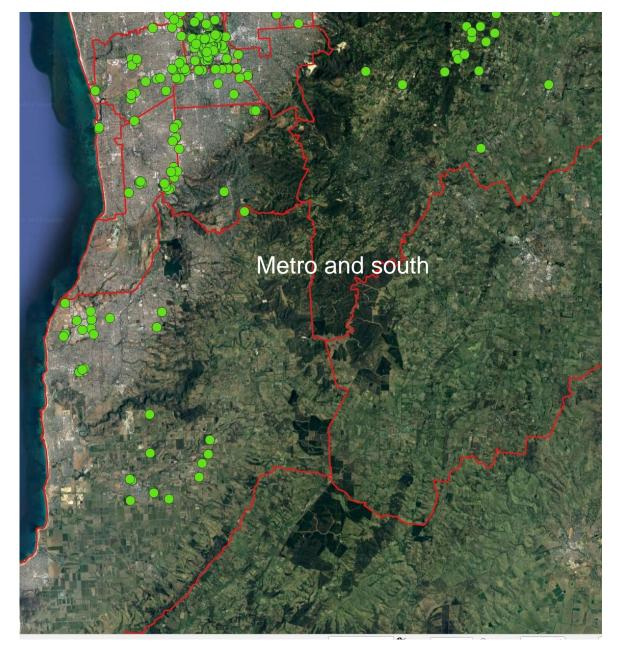
# Premises with Warm Water Systems



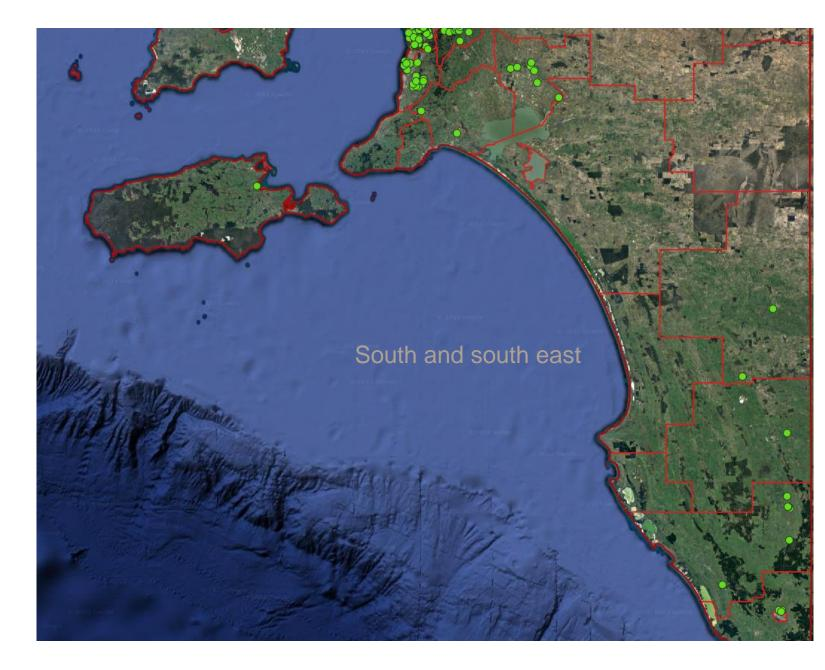
Premises with registered cooling water systems metro coastline and hills distribution







# **Cooling Water Systems**





# **Cooling Water Systems**

# Useless semi-related fact

Largest cooling tower in the world..... Pingshan 2 Coal powerplant cooling tower in Huaibei City China. 210 m High 174m Base diameter 98m Exhaust Diameter 35000m3 of fill.



That's a lot of fill.



SA Health

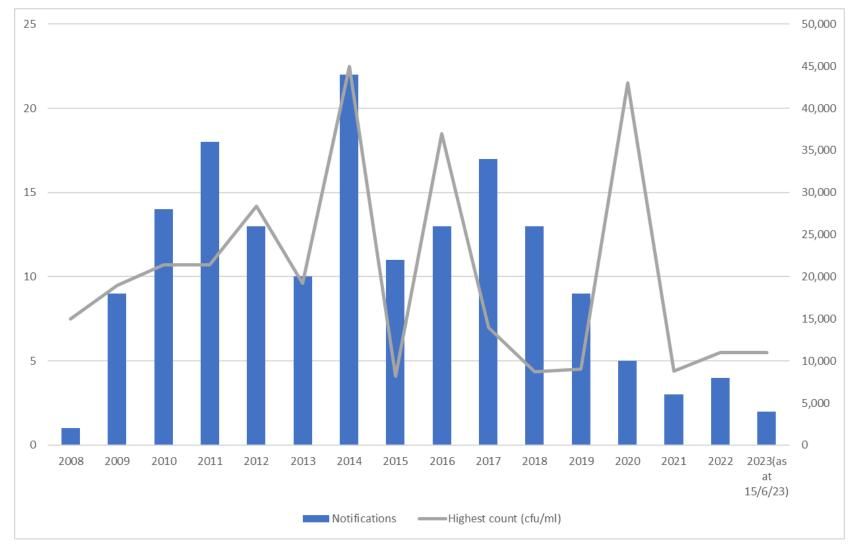
# Stats Summary

Notification of Legionella detections

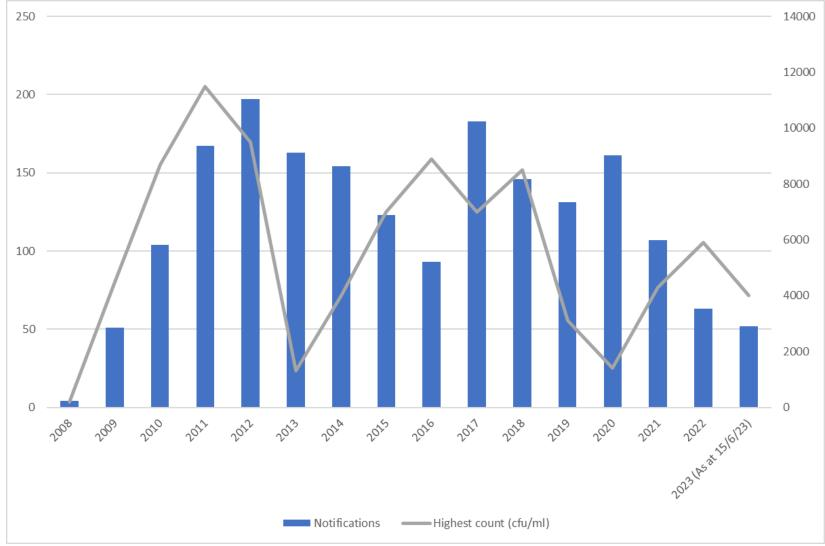


SA Health

#### Notification for the detection of Legionella in Cooling Water Systems



# Notification for the detection of Legionella in Warm Water Systems





SA Health

# LP1 Cases in SA

# the lowdown....

Anne Neubauer Health Protection Programs

# lowdown /'loudaun/ n. Colloq.

the actual unadorned facts or truth on some subject.



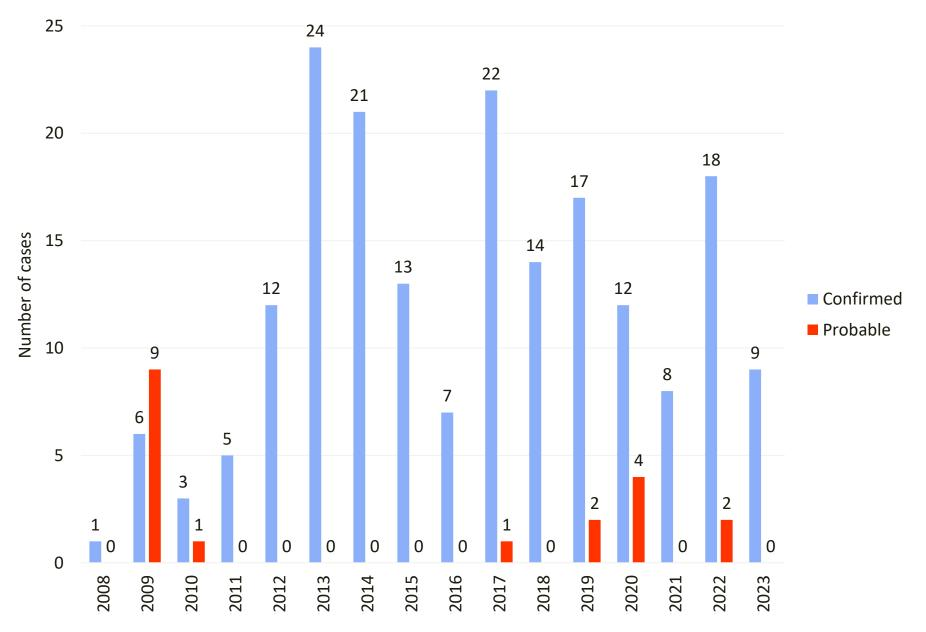
# Confirmed

# Probable

### Case notifications 2008 - 2023

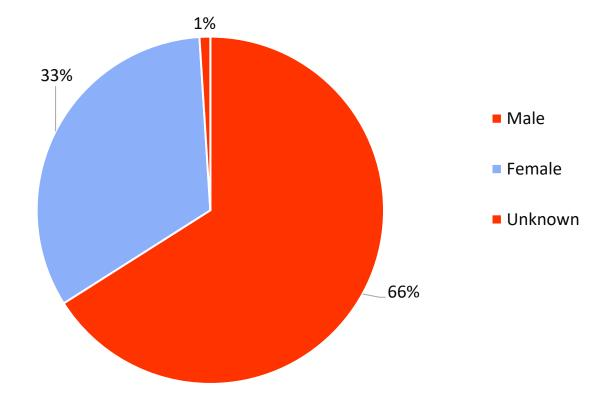
- > 211 LP1 cases notified by CDCB
- > 192 confirmed
- > 19 probable
- > 16 year period average of 13.2 cases per year

# LP1 case notifications in SA



- > 2 x Longbeachae cases
- > 17 x LP2-24 cases
- > 2 x not LP1 or LP2 (unspecified)
- > 75% of LP1 case notifications > 50 years of age
- > Majority male

# LP1 cases by gender n = 211



> 199 investigated by relevant authorities

#### > 12 not investigated

#### > Why?

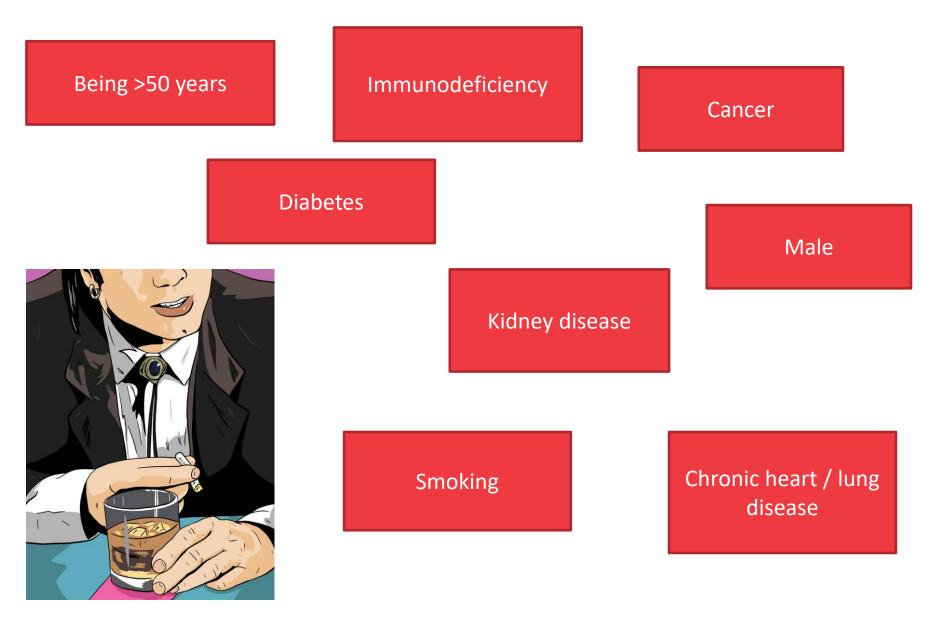
- false positive
- no SA exposure
- case too ill to interview
- uncooperative

#### Source found?

- > Individual cases rarely
- > Outbreaks / case clusters more likely
- > Often detections are found in the home

# Risk of illness increased by:

(Source: Guidelines for the Control of Legionella)



## **Fatalities**

> 6 deaths in a 16 year period

> Comorbidity

> Long term burden



# Comparison to other risks

- > 13 drowning deaths in 2021/2022 (Source: RLS Australia)
- > Influenza deaths (Source: Australian Bureau of Statistics)
  - 2019 1,076
  - 2020 55
  - 2021 2
- > 3886 died from cancer in 2020 (average 10 per day) (Source: Cancer Council SA)

# Comparison to other risks

- > Workplace fatalities (Source: Safework Australia)
  - 2019 15
  - 2020 11
  - 2021 16
- > Road crashes 99 deaths in 2021, 71 deaths in 2022 (Source: SAPOL)



SA Health